Overview

Schone and Jurafsky (2000) "Knowledge-Free Induction of Morphology Using Latent Semantic Analysis"

- Presents an unsupervised ("knowledge-free") algorithm for morphological induction
- "...with the exception of word segmentation, we provide it no human information..."
- The input is a space-separated, unlabeled text corpus (they use an 8 million word English corpus)
- Algorithm output "conflation sets" of morphologically related words

ヘロア 人間 アメヨア 人口 ア

Their algorithm is divided into four parts:

- Hypothesize candidate affixes
- Identify pairs of candidate affixes which may be morphological variants, e.g. (ed, ing) or (s, NULL).
- Collect contextual information about all word pairs which share these morphologically variant affixes, e.g. (walked, walking) or (walks, walk).
- Optimize "morphologically relatedness" for those word pairs with similar semantics (as defined by their ± 50 word context).

イロト イヨト イヨト

= nac

Hypothesize candidate affixes

• Identify *p*-similar words (from Gaussier 1999):

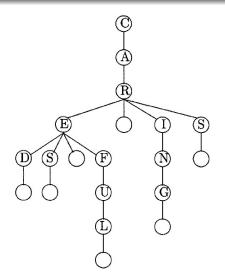
Def'n: Two words w_1 and w_2 are said to be *p*-similar if and only if:

- a. the first p characters of w_1 are the same as the first p characters of w_2
- b. the p + 1 characters of w_1 and w_2 are not the same
- Ex. walks and walking are 4-similar, as are walk and walks.
- These pairs are not 5-similar, by rule (a), and not 3-similar, by rule(b).

イロト イヨト イヨト

■ のへ(?)

Identifying affixes



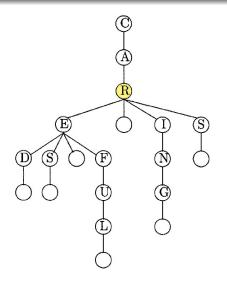
The trie on left is the result of inserting the words CAR, CARE, CARED, CARES, CAREFUL, CARING, CARS

< 🗇 🕨

(A) E (A) (A) (B) (A)

DQC

Identifying affixes

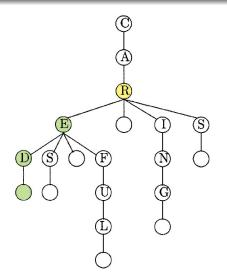


First we find a branching point at the R in CAR

★ Ξ → ★ Ξ → .

 $\langle \Box \rangle \langle \Box \rangle$

Identifying affixes



Then we add each remaining string to our affix inventory with its total count

Candidate Suffix Inventory

프 🖌 🛪 프 🕨

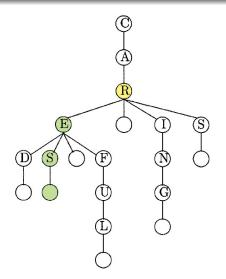
1

DQC



Emergent Systems: A Discussion (March 15, 2006) Knowledge-Free Induction of Morphology

Identifying affixes



Then we add each remaining string to our affix inventory with its total count

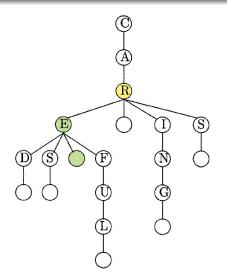
Candidate Suffix Inventory

ED	1	ES	1

ヨトメヨト

1

Identifying affixes



Then we add each remaining string to our affix inventory with its total count

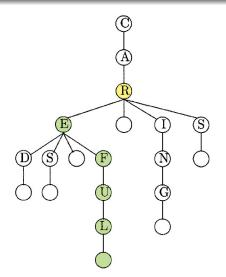
Candidate Suffix Inventory

ED	1	ES	1
Е	1		

ヨトメヨト

1

Identifying affixes



Then we add each remaining string to our affix inventory with its total count

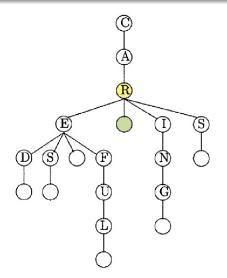
Candidate Suffix Inventory

ED	1	ES	1
Е	1	EFUL	1

ヨトメヨト

1

Identifying affixes



Then we add each remaining string to our affix inventory with its total count

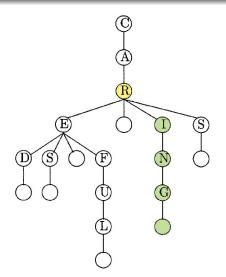
Candidate Suffix Inventory

ED	1	ES	1
Ε	1	EFUL	1
NULL	1		

∃ ► < ∃ ►</p>

1

Identifying affixes



Then we add each remaining string to our affix inventory with its total count

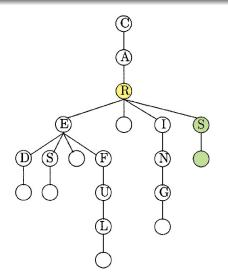
Candidate Suffix Inventory

ED	1	ES	1
Ε	1	EFUL	1
NULL	1	ING	1

∃ ► < ∃ ►</p>

1

Identifying affixes



Then we add each remaining string to our affix inventory with its total count

Candidate Suffix Inventory

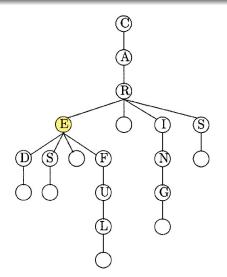
ED	1	ES	1
Ε	1	EFUL	1
NULL	1	ING	1
S	1		

< ∃⇒

•

1

Identifying affixes



Then we find a branching point at the E in CARE

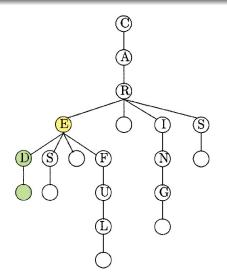
Candidate Suffix Inventory

ED	1	ES	1
E	1	EFUL	1
NULL	1	ING	1
S	1		

프 🖌 🛪 프 🕨

Schone and Jurafsky (2000)

Identifying affixes



Then we add each remaining string to our affix inventory with its total count

Candidate Suffix Inventory

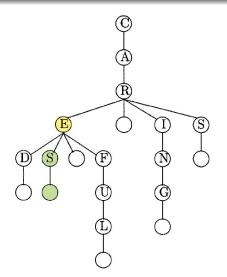
ED	1	ES	1
Е	1	EFUL	1
NULL	1	ING	1
S	1	D	1

÷. < ∃⇒

•

1

Identifying affixes



Then we add each remaining string to our affix inventory with its total count

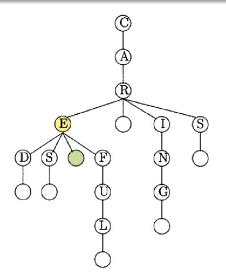
Candidate Suffix Inventory

ED	1	ES	1
Е	1	EFUL	1
NULL	1	ING	1
S	2	D	1

토 🖌 🔺 토 🕨

1

Identifying affixes



Then we add each remaining string to our affix inventory with its total count

Candidate Suffix Inventory

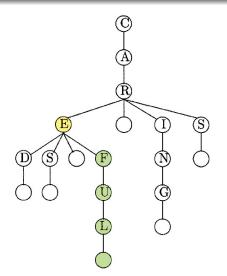
ED	1	ES	1
Ε	1	EFUL	1
NULL	2	ING	1
S	2	D	1

< ∃⇒

•

1

Identifying affixes



Then we add each remaining string to our affix inventory with its total count

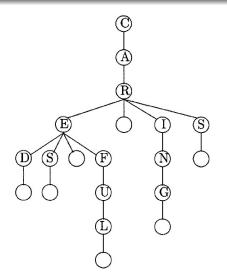
Candidate Suffix Inventory

ED	1	ES	1
E	1	EFUL	1
NULL	2	ING	1
S	2	D	1
FUL	1		

ヨトメヨト

1

Identifying affixes



Keep only the K most frequent. (Not really meaningful here.)

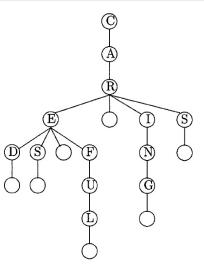
Candidate Suffix Inventory

1	ES	1
1	EFUL	1
2	ING	1
2	D	1
1		
		1 EFUL 2 ING

1

ъ

Finding PPMVs



- Identify all pairs of affixes which descend from the same node (e.g. {"s", NULL}) and call these pairs rules
- Two words which share the same stem and affix rule form a **PPMV** (pair of potential morphological variants). For example, ("car", "cars")
- The **ruleset** of a rule is the set of all PPMVs that have that rule in common. Here, the ruleset of ("s", NULL) would be the set {"cars/car", "cares/care"}
- The algorithm finds the ruleset for each rule.

イロト イポト イヨト イヨト

Computing Semantic Vectors

- Decide which of the rulesets that we have generated contain pairs of words which are semantically related.
- S&J don't compute cosine scores directly on each vector in the matrix; rather, they first apply singular value decomposition (SVD) to the matrix (aka Latent Semantic Analysis or LSA; Landauer et al 1988)
- LSA is beyond the scope of this discussion, but the general idea is that the matrix is projected (compressed) into a lower *k*-dimensional subspace such that the *k* dimensions of this new subspace are the *k* most informative dimensions.

ヘロア 人間 アメヨア 人口 ア

SQC

• This results in a matrix of "semantic vectors".

Comparing Semantic Vectors

To determine if a pair of words in a PPMV are semantically related, they define a normalized cosine score, or **NCS**, written as \overline{cos} between two semantic vectors, Ω_w and Ω_v .

To compute the NCS between to Ω_w and Ω_v :

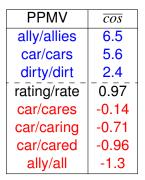
- Choose a set R of 200 random words
- **2** Compute the cosine similarity between Ω_w and each vector $\Omega_r \in R$, storing the mean (μ_w) and standard deviation (σ_w)
- Solution 8 Separate Step 2, replacing Ω_w with Ω_v , computing μ_v and σ_v .

$$\overline{cos}(\Omega_{\nu},\Omega_{w}) = \min_{y \in \{w,\nu\}} \left(\frac{cos(\Omega_{\nu},\Omega_{w}) - \mu_{y}}{\sigma_{y}} \right)$$

イロト イポト イヨト イヨト

Sample NCS scores

Below are normalized cosine scores computed by S&J:



A score over 2.0 would be rare for a random event.

프 🖌 🛪 프 🕨

< 🗇 🕨

Sac

1

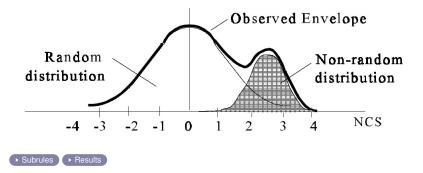
Ruleset-level Statistics

- We need to determine if a rule is valid, e.g. ("s", NULL)
 [24946 unique pairs in BNC], or invalid, e.g. ("e","age")
 {("home","homage"), ("trie", "triage")}
- Compute the NCS for all PPMVs of a particular rule.
- The NCS scores for invalid PPMVs should be distributed normally N(0, 1) ($\mu = 0, \sigma^2 = 1$)
- Calculate *Pr(true)*, the probability that a particular ruleset is valid (non-random).

<ロト < 同ト < 三ト < 三ト 三三 の < ○</p>

Visualizing Pr(true)

For a particular PPMV, Pr(true) computes the probability that the NCS of the PPMV was generated by the non-random (shaded) distribution.



イロト イポト イヨト イヨト

1

Subrules

Consider the rule ("es", NULL)

- This rule pairs together "car/cares" which have a low NCS.
- But this rule is sometimes valid ("church/churches", "mash/mashes", "miss", "misses")
- The problem is that we have to decide whether the rule ("es", NULL) is valid based on members of the ruleset and there will be a lot of incorrect ("es", NULL) matches ("hat/hates", "cap/capes", "sit/sites")...

イロト 不得 トイヨト イヨト

= 900

...So how can we remedy this?

Subrules

- Based on the intuition that these rules are phonological variations of other rules, we might expect to find that the ("es", NULL) rule applies in only specific cases.
- If so, there should be specific environments where we'd find that there were higher than average NCS scores:

Rule/Subrule	Average	Std Dev	# instances
("es", NULL)	1.62	2.43	173
("ches", "ch")	2.20	1.66	32
("shes", "sh")	2.39	1.52	15
("res", "r")	-0.69	0.47	6
("tes", "t")	-0.58	0.93	11

(4回) (日) (日)

-

Results

- Notice that the algorithm as we've described it so far, determines whether a pair of words (a PPMV) is valid.
- For pairs such as "concerning/concerned", "concerns/concerning" we might find both pairs are valid.
- However, reference data lists "concern" as the root of these forms
- So, they score their "conflation sets", for example {concern, concerned, concerns, concerning} (details skipped)

▲圖 ▶ ▲ 臣 ▶ ▲ 臣 ▶ …

-

Results

- Recall that they set a threshold for determining whether or not to believe that a particular PPMV in a rule set is non-random.
- S&J(2001) call this value T_5 .
- Higher values of *T*₅ make the algorithm more conservative.
- The choice of this value becomes irrelevant in S&J'01.

	(Goldsmith)	S & J	S & J	S & J
	Linguistica	$T_5 = 0.5$	$T_5 = 0.7$	$T_5 = 0.85$
Precision	83.0%	85.0%	90.0%	92.6%
Recall	80.4%	81.8%	79.3%	76.6%
F-Score	81.6%	83.4%	84.3%	83.9%

イロト イポト イヨト イヨト

= 900

Insights from Schone 2001

Schone evaluates standalone semantics on 5 languages in his thesis.

- English is "missing almost all irregular word forms"
- Spanish has "an incredible problem with deletions" (words omitted from the conflation sets)
- Dutch beats the baseline (no analysis) by only 10%

イロト イヨト イヨト

= 900



Emergent Systems: A Discussion (March 15, 2006) Knowledge-Free Induction of Morphology

Overview

- Extends the Schone and Jurafsky (2000) work
- Includes additional measures because of the shortcomings of semantics alone.
- ("reusability", "use") is labeled as a morphological variant but is discarded since the words are not semantically similar enough.
- ("as", "a") is deemed acceptable because, since they appear so frequently, neither has much semantic information, so, in that respect, they are semantically very similar.
- Introduction of bad rules: "ho-/⊘" ⇒ "pi-/⊘" for "hog/pig" which have very similar semantics [81 unique pairs].

・ロト ・ 日 ト ・ 日 ト ・ 日 ト

Overview

- Identify PPMV's, create semantic vectors and build conflation sets. (This is nearly identical to S&J'00)
- Output a probability based on the frequency of the rules
- Ompute a probability based on local syntactic information
- Expand conflation sets using transitivity
- Sombine steps 1, 2, 3, and 4 to get the final answer

・ 同 ト ・ ヨ ト ・ ヨ ト ・

Example: Potential Rules

Rank	English	German	Dutch
1	-S⇒⊘	-n⇒⊘	-en⇒⊘
2	-ed⇒-ing	-en⇒⊘	-e⇒⊘
4	-ing⇒⊘	-S⇒⊘	-n⇒⊘
8	-ly⇒⊘	-en⇒-t	de-⇒⊘
12	C-⇒c-	-en⇒-te	-er⇒⊘
16	re-⇒⊘	1-⇒⊘	-r⇒⊘
20	-ers⇒-ing	er-⇒⊘	V-⇒v-
24	1-⇒⊘	1-⇒2-	-ingen⇒-e
28	-d⇒-r	ge-/-t⇒-en	ge-⇒-e
32	s-⇒⊘	D-⇒d-	-n⇒-rs

Emergent Systems: A Discussion (March 15, 2006) Knowledge-Free Induction of Morphology

・ロト ・ 同 ト ・ ヨ ト ・ ヨ ト

= 900

Example: Potential Rules

Rank	English	German	Dutch
1	-S⇒⊘	-n⇒⊘	-en⇒⊘
2	-ed⇒-ing	-en⇒⊘	-e⇒⊘
4	-ing⇒⊘	-S⇒⊘	-n⇒⊘
8	-ly⇒⊘	-en⇒-t	de-⇒⊘
12	C-⇒c-	-en⇒-te	-er⇒⊘
16	re-⇒⊘	1-⇒⊘	-r⇒⊘
20	-ers⇒-ing	er-⇒⊘	V-⇒v-
24	1-⇒⊘	1-⇒2-	-ingen⇒-e
28	-d⇒-r	ge-/-t⇒-en	ge-⇒-e
32	s-⇒⊘	D-⇒d-	-n⇒-rs

Valid circumfix in German

ヘロト 人間 トイヨト 人見ト

= 900

Emergent Systems: A Discussion (March 15, 2006) Knowledge-Free Induction of Morphology

Example: Potential Rules

Rank	English	German	Dutch
1	-S⇒⊘	-n⇒⊘	-en⇒⊘
2	-ed⇒-ing	-en⇒⊘	-e⇒⊘
4	-ing⇒⊘	-S⇒⊘	-n⇒⊘
8	-ly⇒⊘	-en⇒-t	de-⇒⊘
12	C-⇒c-	-en⇒-te	-er⇒⊘
16	re-⇒⊘	1-⇒⊘	-r⇒⊘
20	-ers⇒-ing	er-⇒⊘	V-⇒v-
24	1-⇒⊘	1-⇒2-	-ingen⇒-e
28	-d⇒-r	ge-/-t⇒-en	ge-⇒-e
32	s-⇒⊘	D-⇒d-	-n⇒-rs

Capitalization as a prefix

・ロト ・ 同 ト ・ ヨ ト ・ ヨ ト

= 900

Example: Potential Rules

Rank	English	German	Dutch
1	-S⇒⊘	-n⇒⊘	-en⇒⊘
2	-ed⇒-ing	-en⇒⊘	-e⇒⊘
4	-ing⇒⊘	-S⇒⊘	-n⇒⊘
8	-ly⇒⊘	-en⇒-t	de-⇒⊘
12	C-⇒c-	-en⇒-te	-er⇒⊘
16	re-⇒⊘	1-⇒⊘	-r⇒⊘
20	-ers⇒-ing	er-⇒⊘	V-⇒v-
24	1-⇒⊘	1-⇒2-	-ingen⇒-e
28	-d⇒-r	ge-/-t⇒-en	ge-⇒-e
32	s-⇒⊘	D-⇒d-	-n⇒-rs

Valid for some pairs ("baker/baked", "adapter/adapted") But not for others ("fancier/fancied", "bead/bear")

* 同 ト * ヨ ト * ヨ ト

DQC

Example: Potential Rules

Rank	English	German	Dutch
1	-S⇒⊘	-n⇒⊘	-en⇒⊘
2	-ed⇒-ing	-en⇒⊘	-e⇒⊘
4	-ing⇒⊘	-S⇒⊘	-n⇒⊘
8	-ly⇒⊘	-en⇒-t	de-⇒⊘
12	C-⇒c-	-en⇒-te	-er⇒⊘
16	re-⇒⊘	1-⇒⊘	-r⇒⊘
20	-ers⇒-ing	er-⇒⊘	V-⇒v-
24	1-⇒⊘	1-⇒2-	-ingen⇒-e
28	-d⇒-r	ge-/-t⇒-en	ge-⇒-e
32	S- ⇒⊘	D-⇒d-	-n⇒-rs

Never valid ("age/sage", "eating/seating", "lump/slump") There are 2198 of these pairs in the BNC.

・ロト ・ 日 ト ・ 日 ト ・ 日 ト



- Once we have the potential rules, the computation of the semantics is exactly as in SJ'00
- Also, to disambiguate with their new measures, they now call this measure *Pr_{Sem}* (the semantic probability)

イロト イポト イヨト イヨト

= 900

Affix Frequencies: Prorth

- Why? Rules which occur very frequently are very likely to be valid.
- According to their experiment, 99.7% of the PPMVs they propose in the ruleset s-/⊘ are correct; however, their semantic measure selects only 92% of these PPMVs.
- Semanitcs seems to hurt the top 15 rules; after that, the semantics work well (Schone, 2001).
- Pr_{S-O} (combination of Pr_{Sem} and Pr_{Orth} gets them 3% more of the correct PPMVs than semantics alone (e.g. from 92% to 95%)

イロト (過) (ほ) (ほ)

Local Syntactic Context: Computing Pr_{Syntax}

Using semantics alone, S&J would deem the bottom four PPMVs invalid. (I think Vegas/Vega should be invalid)

Word+s	Word	Pr	Word+s Word		Pr
agendas	agenda	.968	legends legend		.981
ideas	idea	.974	militias	militias militia	
pleas	plea	1.00	guerrillas guerrilla		1.00
seas	sea	1.00	formulas formula		1.00
areas	area	1.00	railroads	ailroads railroad	
Areas	Area	.721	pads pad		.731
Vegas	Vega	.641	feeds feed		.543

イロト イポト イヨト イヨト

Local Syntactic Context: Computing Pr_{Syntax}

- To overcome this problem, we will again look at context.
- In *Pr_{Sem}*, we compared the context of the left half of a PPMV (e.g. "pads") against the right half (e.g. "pad").
- Now, we are going to compare the local context (±2 words) of the left and right halves of our below threshold PPMV against the left and right halves of above threshold PPMVs, e.g. comparing "pads" to "railroads" and "pad" to "railroad"
- We'll compute a probability, *Pr_{Syntax}* which correlates with how good a match we have against the above threshold PPMVs

イロト (過) (ほ) (ほ)

Syntactic Context: Computing Pr_{Syntax}

Some sample contexts for the rule "-s $\Rightarrow \bigcirc$ ":

Context	for "-s"	Context for ⊘		
agendas are seas were		a legend this form		
two red pads	pleas have	militia is	an area	
these ideas	other areas	railroad has	A guerrilla	

- Note that the words we've retained in our context window (in blue) are the words the help disambiguate plural from singular.
- If a below threshold PPMV shows a similar pattern, then we are more likely to believe it is a morphologically valid pair.

イロト イヨト イヨト

Allomorphy

- Note that the ruleset "s"/NULL is not the only plural/singular pattern.
- We should be able to compare that rule's ruleset against other rules' rulesets to see if they, too, are modeling the same syntactic behavior

Rule	"Relative"	NCS	Rule	"Relative"	NCS
-s/⊘	-ies/-y	83.8	-ed/⊘	-d/⊘	95.5
-s/⊘	-es/⊘	79.5	-ing/⊘	-ing/-e	94.3
-ed/⊘	-ied/-y	81.9	-ing/⊘	-ting/⊘	.707

・同ト ・ヨト ・ヨト

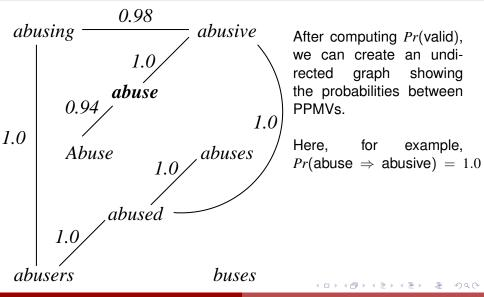
Transitive Closure

- If we knew that "abusers/abused" was a valid PPMV...
- ...and we knew that "abuses/abused" was a valid PPMV...
- ...but "abuses/abusers" was deemed invalid because it failed our other similarity measures...
- ...we would like to realize attempt to link "abuses" and "abusers" based on our validated link between each of those words with "abused".

4月 トイヨトイヨト

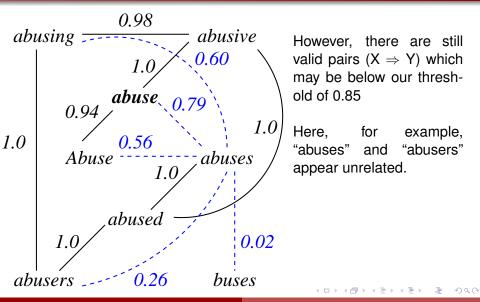
= 900

Transitive Closure

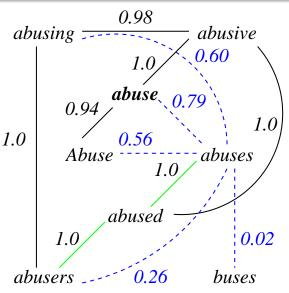


Emergent Systems: A Discussion (March 15, 2006) Knowledge-Free Induction of Morphology

Transitive Closure



Transitive Closure



But if we can find a path $(X \Rightarrow Z)$ and $(Z \Rightarrow Y)$ such that both paths are above a threshold...

And such that the necessary rule "s \Rightarrow rs" already exists in our inventory...

Then we deem it an acceptable PPMV.

-2

Sac

下 不 王下

Evaluation

- As in SJ'00, the evaluation is done using the conflation sets
- Evaluation is done in English, German and Dutch
- Graded separately for whether circumfixes were detected ("C") versus when only suffixes were detected ("S").
- Compares against a baseline ("None") where each word is its own conflation set

イロト イヨト イヨト

= 900

• Compares against SJ'00 (equivalent to SJ'01's *Pr_{Sem}*)

Evaluation

	English		German		Dutch	
	S	С	S	C	S	С
Baseline	62.8	59.9	75.8	63.0	74.2	70.0
Goldsmith	81.8		84.0		75.8	
SJ'00	85.2		88.3		82.2	
+Pr _{Orth}	85.7	82.2	89.3	76.1	84.5	78.9
+Pr _{Syntax}	87.5	84.0	91.6	78.2	85.6	79.4
+transitive	88.1	84.5	92.3	78.9	85.8	79.6

Incorporation of these new features clearly helps, and seems to work reasonably well in German and Dutch; notice the circumfixation routine hurts performance.

Dar

* 同 ト * ヨ ト * ヨ ト

Did we really get to the end?

Unbelievable!

Emergent Systems: A Discussion (March 15, 2006) Knowledge-Free Induction of Morphology

<ロト < 回 > < 注 > < 注 > .

∃ \$\0<</p>\$\0